- FOR LEASE -

NW CORNELIUS PASS & WEST UNION

HILLSBORO, OREGON LEASED SITE

I OCATION **AVAILABLE SPACE RENTAL RATE** COMMENTS

NW Cornelius Pass Rd & NW West Union Rd in Hillsboro, OR

Approx. 1,200 SF

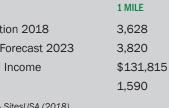
Call for details

- Easy access to Highway 26.
 - Anchored by McDonald's, Arco AM/PM, Nobel Learning Center and Overstock Flooring.
 - Close proximity to TopGolf, Portland Community College, Rock Creek Golf Course, Intel, Fred Meyer and Hillsboro Stadium.
 - · Key signalized intersection that serves the residential and daytime population in an area that is underserved by retail and restaurant services.

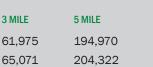
TRAFFIC COUNT NW Cornelius Pass Rd - 25,756 ADT (16) | NW West Union Rd - 5,495 ADT (16)

Π	Г٨	10	CD		
U	EI	ΜU	UN	Арг	HCS

Est. Population 2018
Population Forecast 2023
Average HH Income
Employees
Source: Regis - SitesUSA (2018)







\$110.465

64,204



JEFF OLSON jeff@cra-nw.com KELLI MAKS kelli@cra-nw.com 503.274.0211

Commercial Realty Advisors NW LLC 733 SW Second Avenue, Suite 200 Portland, Oregon 97204 www.cra-nw.com Licensed brokers in Oregon & Washington

The information herein has been obtained from sources we deem reliable. We do not, however, guarantee its accuracy. All information should be verified prior to purchase/leasing.

View the Real Estate Agency Pamphlet by visiting our website, www.cra-nw.com/real-estate-agency-pamphlet/. CRA PRINTS WITH 30% POST-CONSUMER, RECYCLED-CONTENT MATERIAL

\$101.822

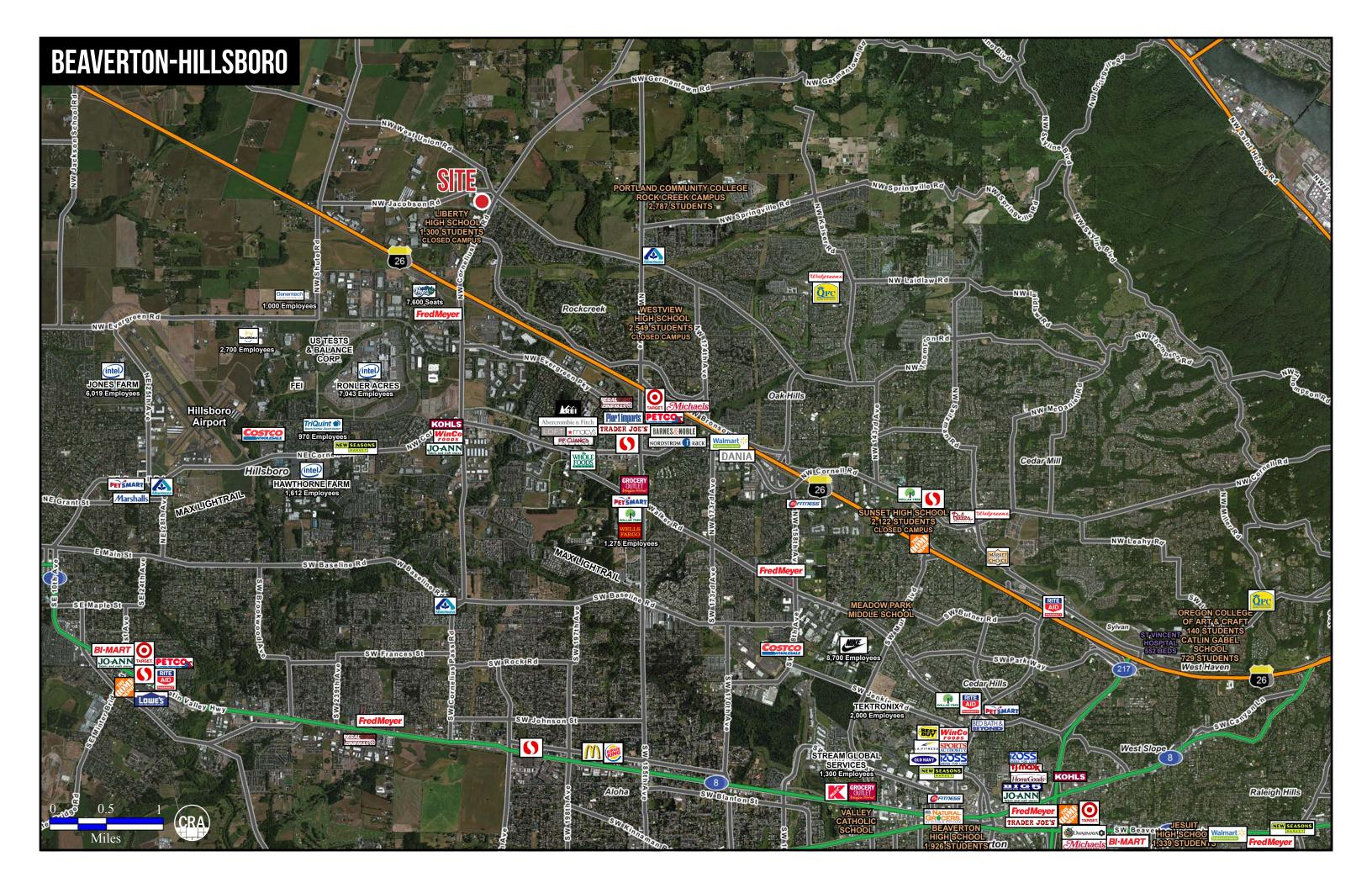
28,021





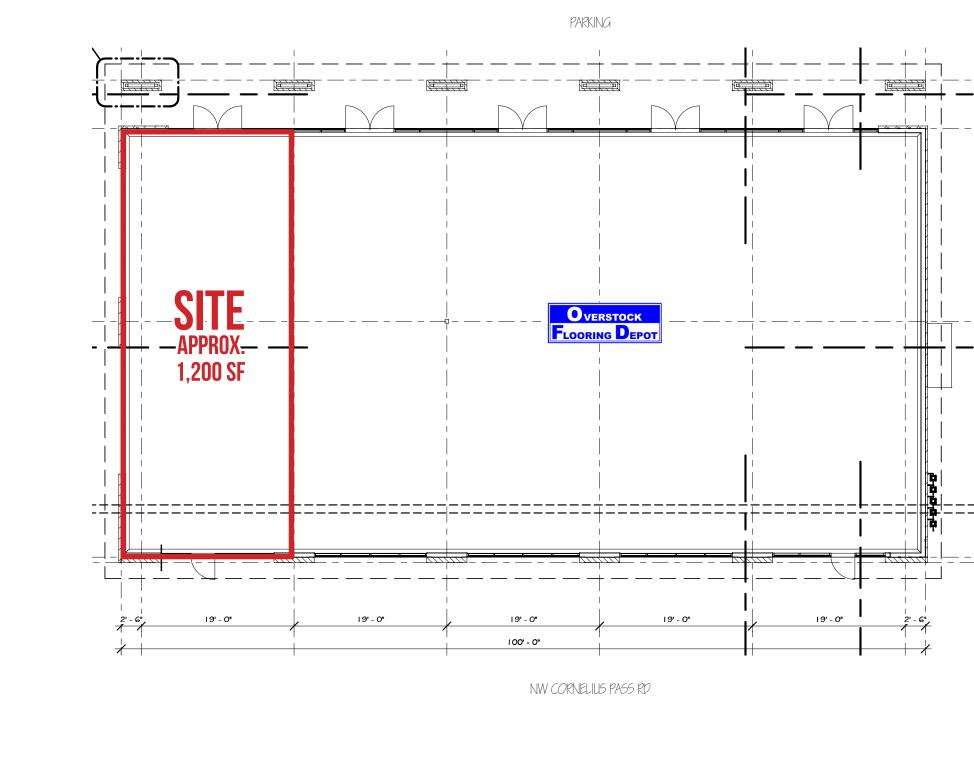


Nobel Learning

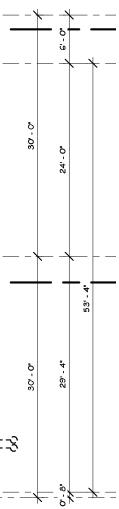




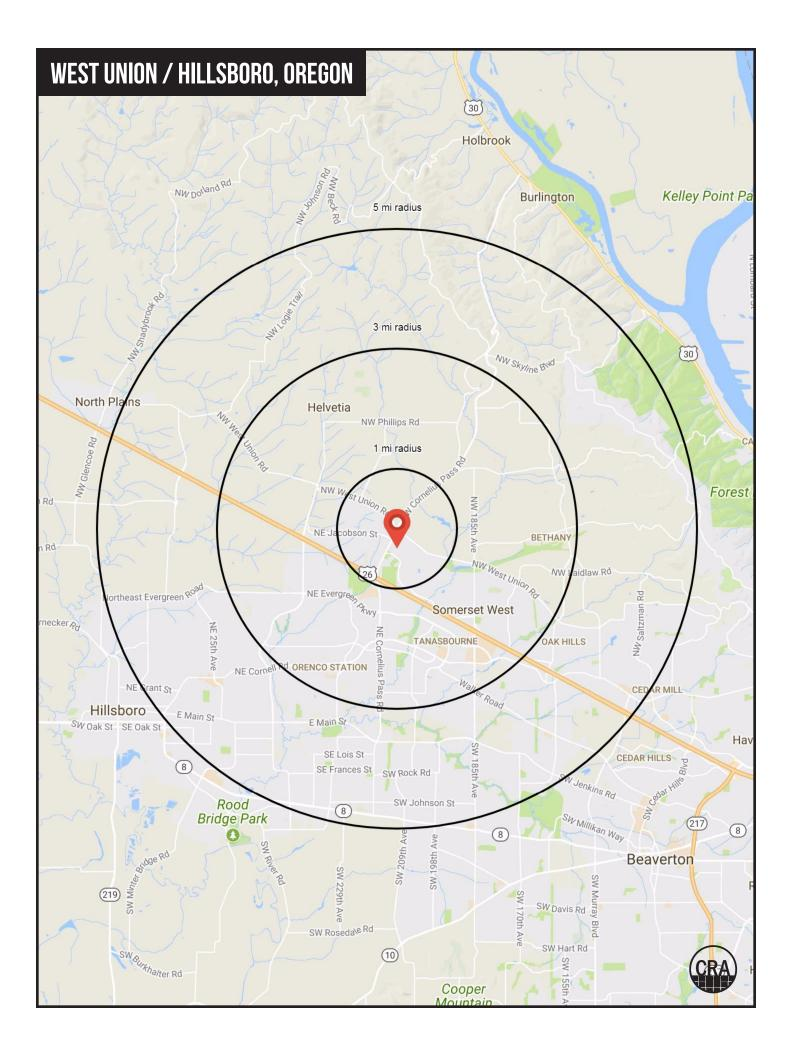
FLOOR PLAN | WEST UNION RETAIL



1/8" = 1'-0"







FULL PROFILE

2000-2010 Census, 2018 Estimates with 2023 Projections

Calculated using Weighted Block Centroid from Block Groups



RF1

Lat/Lon: 45.5663/-122.8941

NW C	Cornelius Pass Rd & NW West Union Rd			
Hillsb	oro, OR	1 mi radius	3 mi radius	5 mi radius
_	2018 Estimated Population	3,628	61,975	194,970
POPULATION	2023 Projected Population	3,820	65,071	204,322
₹	2010 Census Population	3,420	49,554	166,158
	2000 Census Population	3,156		131,883
6	Projected Annual Growth 2018 to 2023	1.1%	1.0%	1.0%
	Historical Annual Growth 2000 to 2018	0.8%	3.6%	194,970 204,322 166,158 131,883 1.0% 2.7% 73,388 78,058 61,694 48,791 1.3% 2.8%
SC	2018 Estimated Households	1,493		73,388
HOUSEHOLDS	2023 Projected Households	1,592		78,058
EHG	2010 Census Households	1,399		61,694
ISU	2000 Census Households	1,183		48,791
우	Projected Annual Growth 2018 to 2023	1.3%	1.3%	1.3%
	Historical Annual Growth 2000 to 2018	1.5%	3.8%	2.8%
	2018 Est. Population Under 10 Years	11.0%	12.5%	13.5%
	2018 Est. Population 10 to 19 Years	10.3%	11.2%	13.0%
	2018 Est. Population 20 to 29 Years	11.2%	16.6%	14.1%
AGE	2018 Est. Population 30 to 44 Years	20.4%	24.3%	24.6%
<	2018 Est. Population 45 to 59 Years	22.6%	17.4%	18.3%
	2018 Est. Population 60 to 74 Years	19.4%	12.7%	12.1%
	2018 Est. Population 75 Years or Over	5.2%	5.3%	4.4%
	2018 Est. Median Age	41.9	35.5	35.0
S	2018 Est. Male Population	49.5%	48.8%	49.7%
MARITAL STATUS & GENDER	2018 Est. Female Population	50.5%	51.2%	50.3%
SD ST	2018 Est. Never Married	22.3%	28.5%	28.3%
TAI	2018 Est. Now Married	61.7%	53.4%	53.9%
ARI &	2018 Est. Separated or Divorced	13.3%	13.9%	13.8%
W	2018 Est. Widowed	2.7%	4.2%	13.5% 13.0% 14.1% 24.6% 18.3% 12.1% 4.4% 35.0 49.7% 50.3% 28.3% 53.9% 13.8% 4.0% 11.7% 10.8% 19.9% 15.7%
	2018 Est. HH Income \$200,000 or More	16.3%	11.1%	11.7%
	2018 Est. HH Income \$150,000 to \$199,999	10.6%	10.0%	10.8%
	2018 Est. HH Income \$100,000 to \$149,999	19.9%	20.5%	19.9%
	2018 Est. HH Income \$75,000 to \$99,999	19.2%	16.0%	
ų	2018 Est. HH Income \$50,000 to \$74,999	16.0%	16.4%	16.4%
INCOME	2018 Est. HH Income \$35,000 to \$49,999	8.4%	9.9%	9.4%
I≚	2018 Est. HH Income \$25,000 to \$34,999	2.8%	6.3%	6.0%
	2018 Est. HH Income \$15,000 to \$24,999	2.7%	4.6%	4.7%
	2018 Est. HH Income Under \$15,000	4.1% \$121.915	5.4%	5.4% \$110.465
	2018 Est. Average Household Income 2018 Est. Median Household Income	\$131,815 \$95.967	\$101,822	\$110,465 \$93,381
	2018 Est. Median Household Income 2018 Est. Per Capita Income	\$95,967 \$54,269	\$90,715 \$43,480	
		\$54,269	\$43,489	\$41,642
	2018 Est. Total Businesses	142		5,067
	2018 Est. Total Employees	1,590	28,021	64,204

FULL PROFILE

2000-2010 Census, 2018 Estimates with 2023 Projections

Calculated using Weighted Block Centroid from Block Groups



Lat/Lon: 45.5663/-122.8941

LavLo	1: 45.566 <i>31</i> -122.8941			RF1
NW	Cornelius Pass Rd & NW West Union Rd	1 mi radius	3 mi radius	5 mi radius
Hillst	ooro, OR	T THI TAULUS		
	2018 Est. White	81.8%	69.0%	67.0%
RACE	2018 Est. Black	1.8%	3.4%	2.8%
	2018 Est. Asian or Pacific Islander	9.7%	18.5%	18.0%
	2018 Est. American Indian or Alaska Native	0.7%	0.6%	0.7%
	2018 Est. Other Races	6.1%	8.6%	67.0% 2.8% 18.0% 0.7% 11.5% 30,142 15.5% 15.8% 14.9% 131,519 3.6% 3.9% 16.2%
<u>ں</u>	2018 Est. Hispanic Population	230	6,038	30,142
HISPANIC	2018 Est. Hispanic Population	6.3%	9.7%	15.5%
ISP	2023 Proj. Hispanic Population	6.6%	9.9%	15.8%
Т	2010 Hispanic Population	5.4%	9.3%	14.9%
	2018 Est. Adult Population (25 Years or Over)	2,681	42,860	131,519
er)	2018 Est. Elementary (Grade Level 0 to 8)	0.6%	1.9%	3.6%
5 S	2018 Est. Some High School (Grade Level 9 to 11)	1.2%	2.4%	3.9%
N N	2018 Est. High School Graduate	9.9%	13.3%	16.2%
SUC SUC	2018 Est. Some College	28.9%	19.1%	19.3%
EDUCATION (Adults 25 or Older)	2018 Est. Associate Degree Only	7.2%	9.1%	9.0%
₹	2018 Est. Bachelor Degree Only	34.5%	29.6%	28.0%
	2018 Est. Graduate Degree	17.7%	24.6%	20.1%
9	2018 Est. Total Housing Units	1,521	27,046	74,763
ISI	2018 Est. Owner-Occupied	69.4%	45.2%	57.6%
DNISNOH	2018 Est. Renter-Occupied	28.8%	52.6%	40.6%
	2018 Est. Vacant Housing	1.8%	2.2%	19.3% 9.0% 28.0% 20.1% 74,763 57.6% 40.6% 1.8% 3.0% 26.1% 36.3% 15.2% 20.8% 6.3% 2.8%
AR	2010 Homes Built 2005 or later	1.9%	2.6%	3.0%
ĽЩ	2010 Homes Built 2000 to 2004	9.8%	32.0%	26.1%
₽	2010 Homes Built 1990 to 1999	21.9%	43.6%	36.3%
MES BUILT BY YEAR	2010 Homes Built 1980 to 1989	20.7%	15.3%	15.2%
BUI	2010 Homes Built 1970 to 1979	38.6%	17.6%	20.8%
BS	2010 Homes Built 1960 to 1969	7.8%	5.1%	6.3%
	2010 Homes Built 1950 to 1959	1.2%	1.8%	
PH	2010 Homes Built Before 1949	3.3%	2.6%	3.3%
	2010 Home Value \$1,000,000 or More	0.6%	0.9%	1.3%
	2010 Home Value \$500,000 to \$999,999	17.6%	21.8%	22.7%
HOME VALUES	2010 Home Value \$400,000 to \$499,999	24.0%	24.9%	20.0%
	2010 Home Value \$300,000 to \$399,999	33.9%	38.5%	31.4%
	2010 Home Value \$200,000 to \$299,999	25.3%	26.3%	28.4%
	2010 Home Value \$150,000 to \$199,999	1.8%	5.2%	5.4%
	2010 Home Value \$100,000 to \$149,999	0.7%	2.4%	1.8%
	2010 Home Value \$50,000 to \$99,999	0.3%	0.7%	0.9%
	2010 Home Value \$25,000 to \$49,999	0.5%	1.6%	1.5%
	2010 Home Value Under \$25,000	0.9%	1.2%	1.4%
	2010 Median Home Value	\$379,040	\$371,623	\$370,597
	2010 Median Rent	\$1,162	\$1,236	\$1,185

FULL PROFILE

2000-2010 Census, 2018 Estimates with 2023 Projections

Calculated using Weighted Block Centroid from Block Groups



RF1

Lat/Lon: 45.5663/-122.8941

NW C	Cornelius Pass Rd & NW West Union Rd			RF1
Hillsb	oro, OR	1 mi radius	3 mi radius	5 mi radius
	2018 Est. Labor Population Age 16 Years or Over	2,994	49,941	152,592
LABOR FORCE	2018 Est. Civilian Employed	68.1%	69.3%	68.5%
	2018 Est. Civilian Unemployed	1.0%	1.6%	1.9%
	2018 Est. in Armed Forces	-	-	0.1%
	2018 Est. not in Labor Force	31.0%	29.1%	29.5%
	2018 Labor Force Males	49.1%	48.3%	49.1%
	2018 Labor Force Females	50.9%	51.7%	152,592 68.5% 1.9% 0.1% 29.5% 49.1% 50.9% 104,581 17.2% 31.3% 14.8% 21.1% 0.6% 5.4% 9.6% 69.6% 30.4% 73.8% 10.6% 6.5% 0.1% 3.3% 0.8% 5.0% 27.2% 39.5% 28.1% 6.0% 20.9 \$5.53 B
	2010 Occupation: Population Age 16 Years or Over	2,043	35,393	104,581
	2010 Mgmt, Business, & Financial Operations	25.2%	19.2%	17.2%
7	2010 Professional, Related	31.1%	35.7%	31.3%
0	2010 Service	19.4%	13.5%	14.8%
۲Å۲	2010 Sales, Office	15.7%	21.3%	21.1%
OCCUPATION	2010 Farming, Fishing, Forestry	-	0.4%	0.6%
	2010 Construction, Extraction, Maintenance	2.4%	3.4%	5.4%
0	2010 Production, Transport, Material Moving	6.3%	6.4%	9.6%
	2010 White Collar Workers	72.0%	76.3%	69.6%
	2010 Blue Collar Workers	28.0%	23.7%	30.4%
z	2010 Drive to Work Alone	86.4%	76.1%	73.8%
₽.J	2010 Drive to Work in Carpool	4.6%	9.6%	10.6%
Ϋ́Ϋ́Υ	2010 Travel to Work by Public Transportation	1.6%	5.2%	6.5%
Ğ₹	2010 Drive to Work on Motorcycle	-	0.1%	0.1%
TRANSPORTATION TO WORK	2010 Walk or Bicycle to Work	1.7%	3.7%	3.3%
₹¥.	2010 Other Means	1.3%	0.8%	0.8%
ТБ	2010 Work at Home	4.5%	4.5%	5.0%
ЛE	2010 Travel to Work in 14 Minutes or Less	25.2%	30.9%	27.2%
TRAVEL TIME	2010 Travel to Work in 15 to 29 Minutes	50.5%	41.6%	39.5%
ΈL	2010 Travel to Work in 30 to 59 Minutes	30.4%	27.6%	28.1%
₹¥	2010 Travel to Work in 60 Minutes or More	1.5%	5.1%	6.0%
T	2010 Average Travel Time to Work	21.0	19.8	20.9
	2018 Est. Total Household Expenditure	\$130 M	\$1.88 B	\$5.53 B
Ĕ	2018 Est. Apparel	\$4.58 M	\$66.2 M	\$196 M
2	2018 Est. Contributions, Gifts	\$10.2 M	\$141 M	\$424 M
CONSUMER EXPENDITURE	2018 Est. Education, Reading	\$5.78 M	\$82.5 M	\$245 M
	2018 Est. Entertainment	\$7.39 M	\$107 M	\$315 M
	2018 Est. Food, Beverages, Tobacco	\$19.0 M	\$278 M	\$816 M
	2018 Est. Furnishings, Equipment	\$4.70 M	\$67.2 M	\$198 M
	2018 Est. Health Care, Insurance	\$10.8 M	\$158 M	\$461 M
	2018 Est. Household Operations, Shelter, Utilities	\$39.9 M	\$579 M	\$1.71 B
õ	2018 Est. Miscellaneous Expenses	\$1.84 M	\$27.1 M	\$78.9 M
0	2018 Est. Personal Care	\$1.67 M	\$24.3 M	\$71.4 M
	2018 Est. Transportation	\$23.9 M	\$347 M	\$1.02 B



INITIAL AGENCY DISCLOSURE (OAR 863-015-215(4))

Consumers: This pamphlet describes the legal obligations of Oregon real estate licensees to consumers. Real estate brokers and principal real estate brokers are required to provide this information to you when they first contact you. A licensed real estate broker or principal broker need not provide the pamphlet to a party who has, or may be reasonably assumed to have, received a copy of the pamphlet from another broker.

This pamphlet is informational only. Neither the pamphlet nor its delivery to you may be interpreted as evidence of intent to create an agency relationship between you and a broker or a principal broker.

Real Estate Agency Relationships

An "agency" relationship is a voluntary legal relationship in which a licensed real estate broker or principal broker (the "agent") agrees to act on behalf of a buyer or a seller (the "client") in a real estate transaction. Oregon law provides for three types of agency relationships between real estate agents and their clients:

- Seller's Agent -- Represents the seller only.
- Buyer's Agent -- Represents the buyer only.

Disclosed Limited Agent -- Represents both the buyer and seller, or multiple buyers who want to purchase the same property. This can be done only with the written permission of all clients.

The actual agency relationships between the seller, buyer and their agents in a real estate transaction must be acknowledged at the time an offer to purchase is made. Please read this pamphlet carefully before entering into an agency relationship with a real estate agent.

Definition of "Confidential Information"

2.

Generally, licensees must maintain confidential information about their clients. "Confidential information" is information communicated to a real estate licensee or the licensee's agent by the buyer or seller of one to four residential units regarding the real property transaction, including but not limited to price, terms, financial qualifications or motivation to buy or sell. "Confidential information" does not mean information that:

- The buyer instructs the licensee or the licensee's agent to disclose about the buyer to the seller, or the seller instructs the licensee or the licensee's agent to disclose about the seller to the buyer: and
 - The licensee or the licensee's agent knows or should know failure to disclose would constitute fraudulent representation.

Duties and Responsibilities of a Seller's Agent

Under a written listing agreement to sell property, an agent represents only the seller unless the seller agrees in writing to allow the agent to also represent the buyer.

An agent who represents only the seller owes the following affirmative duties to the seller, the other parties and the other parties' agents involved in a real estate transaction:

- 1. To deal honestly and in good faith;
- 2. To present all written offers, notices and other communications to and from the parties in a timely manner without regard to whether the property is subject to a contract for sale or the buyer is already a party to a contract to purchase; and
- 3. To disclose material facts known by the agent and not apparent or readily ascertainable to a party.

A seller's agent owes the seller the following affirmative duties:

- 1. To exercise reasonable care and diligence;
- 2. To account in a timely manner for money and property received from or on behalf of the seller;
- 3. To be loyal to the seller by not taking action that is adverse or detrimental to the seller's interest in a transaction;
- 4. To disclose in a timely manner to the seller any conflict of interest, existing or contemplated;
- 5. To advise the seller to seek expert advice on matters related to the transaction that are beyond the agent's expertise;
- 6. To maintain confidential information from or about the seller except under subpoena or court order, even after termination of the agency relationship; and
- 7. Unless agreed otherwise in writing, to make a continuous, good faith effort to find a buyer for the property, except that a seller's agent is not required to seek additional offers to purchase the property while the property is subject to a contract for sale.

None of these affirmative duties of an agent may be waived, except (7). The affirmative duty listed in (7) can only be waived by written agreement between seller and agent.

Under Oregon law, a seller's agent may show properties owned by another seller to a prospective buyer and may list competing properties for sale without breaching any affirmative duty to the seller.

Unless agreed to in writing, an agent has no duty to investigate matters that are outside the scope of the agent's expertise, including but not limited to investigation of the condition of property, the legal status of the title or the seller's past conformance with law.

Duties and Responsibilities of a Buyer's Agent

An agent, other than the seller's agent, may agree to act as the buyer's agent only. The buyer's agent is not representing the seller, even if the buyer's agent is receiving compensation for services rendered, either in full or in part, from the seller or through the seller's agent.

An agent who represents only the buyer owes the following affirmative duties to the buyer, the other parties and the other parties' agents involved in a real estate transaction:

- 1. To deal honestly and in good faith;
- 2. To present all written offers, notices and other communications to and from the parties in a timely manner without regard to whether the property is subject to a contract for sale or the buyer is already a party to a contract to purchase; and
- 3. To disclose material facts known by the agent and not apparent or readily ascertainable to a party.

A buyer's agent owes the buyer the following affirmative duties:

- 1. To exercise reasonable care and diligence;
- 2. To account in a timely manner for money and property received from or on behalf of the buyer;
- 3. To be loyal to the buyer by not taking action that is adverse or detrimental to the buyer's interest in a transaction;
- 4. To disclose in a timely manner to the buyer any conflict of interest, existing or contemplated;
- 5. To advise the buyer to seek expert advice on matters related to the transaction that are beyond the agent's expertise;
- 6. To maintain confidential information from or about the buyer except under subpoena or court order, even after termination of the agency relationship; and
- 7. Unless agreed otherwise in writing, to make a continuous, good faith effort to find property for the buyer, except that a buyer's agent is not required to seek additional properties for the buyer while the buyer is subject to a contract for purchase.

None of these affirmative duties of an agent may be waived, except (7). The affirmative duty listed in (7) can only be waived by written agreement between buyer and agent.

Under Oregon law, a buyer's agent may show properties in which the buyer is interested to other prospective buyers without breaching an affirmative duty to the buyer.

Unless agreed to in writing, an agent has no duty to investigate matters that are outside the scope of the agent's expertise, including but not limited to investigation of the condition of property, the legal status of the title or the seller's past conformance with law.



Duties and Responsibilities of an Agent Who Represents More than One Client in a Transaction

One agent may represent both the seller and the buyer in the same transaction, or multiple buyers who want to purchase the same property, only under a written "Disclosed Limited Agency Agreement" signed by the seller and buyer(s).

Disclosed Limited Agents have the following duties to their clients:

- a. To the seller, the duties listed above for a seller's agent;
- b. To the buyer, the duties listed above for a buyer's agent; and
 c. To both buyer and seller, except with express written permiss
 - To both buyer and seller, except with express written permission of the respective person, the duty not to disclose to the other person:
 - i. That the seller will accept a price lower or terms less favorable than the listing price or terms;
 - ii. That the buyer will pay a price greater or terms more favorable than the offering price or terms; or
 - iii. Confidential information as defined above.

Unless agreed to in writing, an agent has no duty to investigate matters that are outside the scope of the agent's expertise.

When different agents associated with the same principal broker (a real estate licensee who supervises other agents) establish agency relationships with different parties to the same transaction, only the principal broker will act as a Disclosed Limited Agent for both the buyer and seller. The other agents continue to represent only the party with whom the agents have already established an agency relationship unless all parties agree otherwise in writing. The principal real estate broker and the real estate licensees representing either seller or buyer shall owe the following duties to the seller and buyer:

- 1. To disclose a conflict of interest in writing to all parties;
- 2. To take no action that is adverse or detrimental to either party's interest in the transaction; and
- 3. To obey the lawful instructions of both parties.

No matter whom they represent, an agent must disclose information the agent knows or should know that failure to disclose would constitute fraudulent misrepresentation.

You are encouraged to discuss the above information with the licensee delivering this pamphlet to you. If you intend for that licensee, or any other Oregon real estate licensee, to represent you as a Seller's Agent, Buyer's Agent, or Disclosed Limited Agent, you should have a specific discussion with the agent about the nature and scope of the agency relationship. Whether you are a buyer or seller, you cannot make a licensee your agent without the licensee's knowledge and consent, and an agent cannot make you a client without your knowledge and consent.